





- * 24 surprise windows
- * 24 picture stickers
- * 24 English words

Let's make your English Advent Calendar.




Untie the red ribbon.





Cut the ribbon into two halves.







Tie it up with the ribbon and make a bow.



Cut out the Christmas tree and presents.



Before you glue the presents, say what shapes they are:

- * square
- * circle
- * triangle
- * rectangle

What colour are they?



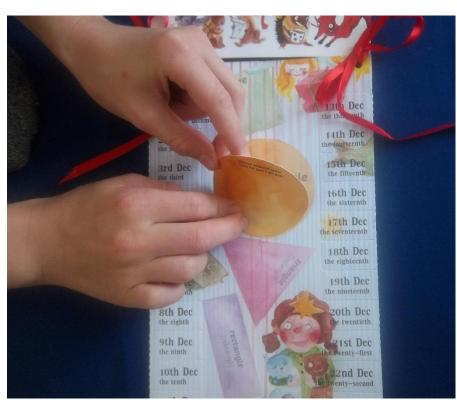


Glue the Christmas tree into the right place.



Glue the presents into the right places.





Cut off the top of the calendar.





Open the first window.

Only one!






What is it?

It's a bell.

It's a sticker.

Stick the decoration on your Christmas tree.





Great!

Good job!

Well done!

Clever boy!

